# Mim Collection

Chair, stool, bench & table



Mim is an extensive, visually lightweight collection designed by Tarruella Trenchs Studio. Both its versatility in finishes and its timeless and honest language make it perfectly suited for the rustic and sophisticated interiors of restaurants, cafeterias and waiting areas.

In Mim, the chairs, benches, stools and tables subtly combine lightweight metal frames with warm fabric seats, solid wood backs and robust stone tabletops.

### Mim chair





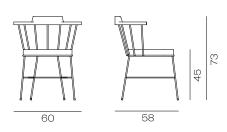
Chair with backseat in solid curved beech or ash wood, available in natural colour, dyed beech or open pore varnished ash finishes. Solid steel rod frame powder painted in RAL colours. Removable seat with zip in the back.

#### Ref.

#### 754 Mim chair

metallic structure with removable pillow seat with zip.

#### Dimension



Weight 7 kg/u Volumetric Packaging 1u. 58 x 68 x 89 cm

#### Floor protectors



**Standard piece**Allows you to put pads for hard floors.



# Mim stool high



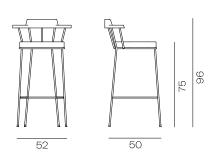
High stool with backseat in solid curved beech or ash wood, available in natural colour, dyed beech or open pore varnished ash finishes. Solid steel rod frame powder painted in RAL colours. Removable seat with zip in the back.

#### Ref.

#### 755 Mim stool high

metallic structure with removable pillow seat with zip.

#### Dimension



Weight 9.5 kg/u Volumetric Packaging 1u. 49 x 59 x 97 cm

#### Floor protectors




**Standard piece**Allows you to put pads for hard floors.



# Mim stool medium





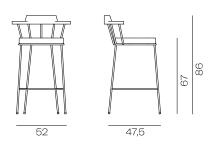
Medium stool with backseat in solid curved beech or ash wood, available in natural colour, dyed beech or open pore varnished ash finishes. Solid steel rod frame powder painted in RAL colours. Removable seat with zip in the back.

#### Ref.

#### 756 Mim stool medium

metallic structure with removable pillow seat with zip.

#### Dimension



Weight 8.5 kg/u Volumetric Packaging 1u. 49 x 59 x 97 cm

#### Floor protectors



**Standard piece**Allows you to put pads for hard floors.





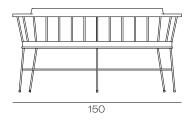
Bench with backseat in solid curved beech or ash wood, available in natural colour, dyed beech or open pore varnished ash finishes. Solid steel rod frame powder painted in RAL colours. Removable seat with zip in the back.

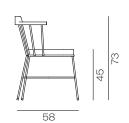
#### Ref.

#### 754 Mim bench

metallic structure with removable pillow seat with zip.

#### Dimension





Weight 20 kg/u Volumetric Packaging 1u. 152 x 60 x 75 cm

Floor protectors



**Standard piece**Allows you to put pads for hard floors.



# Low Mim table



Table with 3 metallic tube legs powder painted in RAL colours. Recommended table measurements:  $\emptyset$  40–50 cm.

#### Ref.

#### 762 Mim table low

SOB-758 recommended table top. Recommended measurements:  $\emptyset$  40 – 50.

#### Dimension

Ø 40 - 50



Weight 3 kg/u Volumetric Packaging 1u. 35 x 40 x 45 cm

Floor protectors
Protectors for hard floors

### Medium Mim table

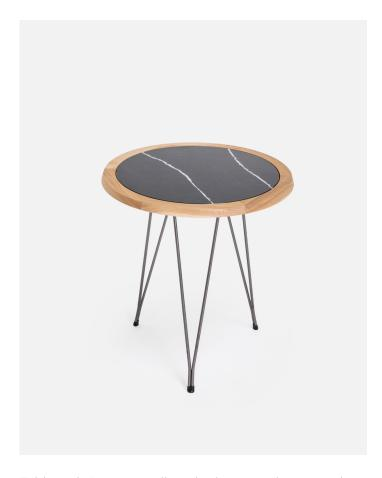


Table with 3 or 4 metallic tube legs powder painted in RAL colours. For the 3 leg frame the recommended table top measurements are  $\emptyset$  50–60 cm. For the 4 leg frame the recommended table top measurements are  $\emptyset$  60–70 cm.

#### Ref.

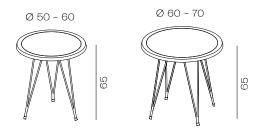
#### 763 Mim table medium

3 leg structure. Recommended table top measurements Ø 50 – 60.

#### 764 Mim table medium

4 leg structure. SOB-758 table top recommended. Ø 60 – 70 recommended measurements.

#### Dimension



Weight 4.5 kg/u Volumetric Packaging 1u. 42 x 48 x 65 cm Weight 7 kg/u Volumetric Packaging 1u. 48 x 48 x 65 cm

Floor protectors
Protectors for hard floors

# Large Mim table



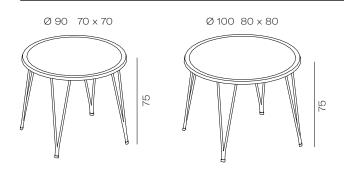
Table with 4 metallic tube legs powder painted in RAL colours. Recommended table measurements:  $\emptyset$  90 –  $\emptyset$  100 / 70x70 - 80 x 80 cm.

#### Ref.

#### 765 Mim table large

SOB-758 table top. Recommended measurements: Ø 90 - 100 / 70 x 70 / 80 x 80.

#### Dimension



Weight 7 kg/u Volumetric Packaging 1u. 57 x 57 x 75 cm

Floor protectors
Protectors for hard floors