# Goose Collection

Chair and stool




Goose is a collection of chairs with organic and calm lines. In a gesture of simplicity and precision, a single sheet of plywood curves to configure both seat and backrest, indulging the pliable warmth and expressiveness of the material.

Goose comes in five different silhouettes, chairs and a stool all highly comfortable, sharing a common aesthetic language which reinforces a sense of underlying familiarity.



## Goose chair Model A with metallic armrests and legs



Single-shell chair Model A with ash plywood armrests, finished in natural wood or open pore varnish. Steel tube legs powder painted with RAL colours. Optional upholstered seat.

#### Ref.

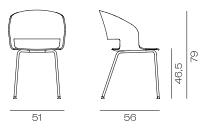
#### 872-01 Model A Goose chair

Wooden shell with armrests and metallic legs.

#### 872-02 Model A Goose chair

Wooden shell with wooden armrests, upholstered seat and metallic legs.

#### Dimension



Weight 7,5 kg/u Volumetric Packaging 1u. 55 x 56 x 80 cm



### Goose chair Model B with metallic armrests and legs



Single-shell chair Model B with ash plywood armrests, finished in natural wood or open pore varnish. Steel tube legs powder painted with RAL colours. Optional upholstered seat.

#### Ref.

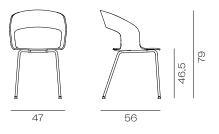
#### 872-01 Model B Goose chair

Wooden shell with armrests and metallic legs.

#### 872-02 Model B Goose chair

Wooden shell with wooden armrests, upholstered seat and metallic legs.

#### Dimension



Weight 7,5 kg/u Volumetric Packaging 1u. 55 x 56 x 80 cm



## Goose chair Model C with metallic legs



Single-shell chair Model C in ash plywood, finished in natural wood or open pore varnish. Steel tube legs powder painted in RAL colours. Optional upholstered seat.

#### Ref.

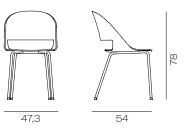
#### 872-01 Model C Goose chair

Wooden shell with metallic legs.

#### 872-02 Model C Goose chair

Wooden shell with upholstered seat and metallic legs.

#### Dimension



Weight 7,5 kg/u Volumetric Packaging 1u. 55 x 56 x 80 cm



## Goose chair Model D with metallic legs



Single-shell chair Model D in ash plywood, finished in natural wood or open pore varnish. Steel tube legs powder painted in RAL colours. Optional upholstered seat.

#### Ref.

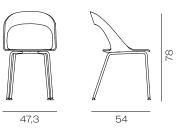
#### 872-01 Model D Goose chair

Wooden shell with metallic legs.

#### 872-02 Model D Goose chair

Wooden shell with upholstered seat and metallic legs.


#### Dimension



Weight 7,5 kg/u Volumetric Packaging 1u. 55 x 56 x 80 cm



## Goose chair Model A with armrests and wooden legs



Single-shell chair Model A with ash plywood armrests, finished in natural wood or open pore varnish. Turned legs in natural ash or open pore varnish. Optional upholstered seat.

#### Ref.

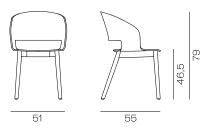
#### 873-01 Model A Goose chair

Wooden shell with armrests and wooden legs.

#### 873-02 Model A Goose chair

Wooden shell with armrests, upholstered seat and wooden legs.

#### Dimension



Weight 7,5 kg/u Volumetric Packaging 1u. 55 x 56 x 80 cm

Floor protectors

Felt glides for delicate floors Glides for hard floor surfaces.

#### Certificates





### Goose chair Model B with armrests and wooden legs



Single-shell chair Model B with ash plywood armrests, finished in natural wood or open pore varnish. Turned legs in natural ash or open pore varnish. Optional upholstered seat.

#### Ref.

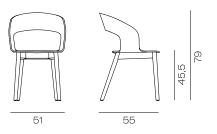
#### 873-01 Model B Goose chair

Wooden shell with armrests and wooden legs.

#### 873-02 Model B Goose chair

Wooden shell with armrests, upholstered seat and wooden legs.

#### Dimension



Weight 7,5 kg/u Volumetric Packaging 1u. 55 x 56 x 80 cm

Floor protectors

Felt glides for delicate floors Glides for hard floor surfaces.

#### Certificates





## Goose chair Model C with wooden legs



Single-shell chair Model C in ash plywood, finished in natural wood or open pore varnish. Turned legs in natural ash or open pore varnish. Optional upholstered seat.

#### Ref.

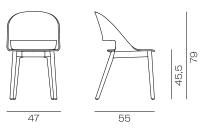
#### 873-01 Model C Goose chair

Wooden shell with wooden legs.

#### 873-02 Model C Goose chair

Wooden shell with upholstered seat and wooden legs.

#### Dimension



Weight 7,5 kg/u Volumetric Packaging 1u. 55 x 56 x 80 cm

Floor protectors Felt glides for delicate floors

Glides for hard floor surfaces.

#### Certificates





## Goose chair Model D with wooden legs



Single-shell chair Model D in ash plywood, finished in natural wood or open pore varnish. Turned legs in natural ash or open pore varnish. Optional upholstered seat.

#### Ref.

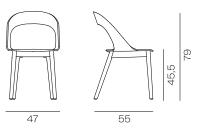
#### 873-01 Model D Goose chair

Wooden shell with wooden legs.

#### 873-02 Model D Goose chair

Wooden shell with upholstered seat and wooden legs.

#### Dimension



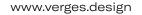
Weight 7,5 kg/u Volumetric Packaging 1u. 55 x 56 x 80 cm

Floor protectors Felt glides for delicate floors

Glides for hard floor surfaces.

#### Certificates







### Goose chair Model A with armrests and swivel base with 4 legs.



Single-shell chair Model A with ash plywood armrests, finished in natural wood or open pore varnish. Cast aluminium frame with swivel mechanism, polished finish or powder painted in white or black. Optional upholstered seat.

#### Ref.

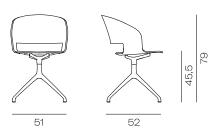
#### 874-01 Model A Goose chair

wooden shell with armrests and swivel base with 4 legs.

#### 874-02 Model A Goose chair

wooden shell with armrests, upholstered seat and swivel base with 4 legs.

#### Dimension



Weight 7,5 kg/u Volumetric Packaging 1u. 55 x 56 x 80 cm

Floor protectors


Felt glides for delicate floors Glides for hard floor surfaces.

#### Certificates





### Goose chair Model B with armrests and swivel base with 4 legs.



Single-shell chair Model B with ash plywood armrests, finished in natural wood or open pore varnish. Cast aluminium frame with swivel mechanism, polished finish or powder painted in white or black. Optional upholstered seat.

#### Ref.

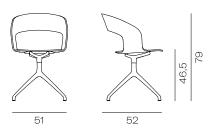
#### 874-01 Model B Goose chair

wooden shell with armrests and swivel base with 4 legs.

#### 874-02 Model B Goose chair

wooden shell with armrests, upholstered seat and swivel base with 4 legs.


#### Dimension



Weight 7,5 kg/u Volumetric Packaging 1u. 55 x 56 x 80 cm



## Goose chair Model C with swivel base with 4 legs.



Single-shell chair Model C in ash plywood, finished in natural wood or open pore varnish. Cast aluminium frame with swivel mechanism, polished finish or powder painted in white or black. Optional upholstered seat.

#### Ref.

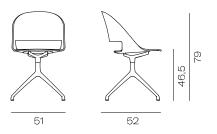
#### 874-01 Model C Goose chair

wooden shell with swivel base with 4 legs.

#### 874-02 Model C Goose chair

wooden shell with upholstered seat and swivel base with 4 legs.

#### Dimension



Weight 7,5 kg/u

Volumetric Packaging 1u. 55 x 56 x 80 cm



### Goose chair Model D with swivel base with 4 legs.



Single-shell chair Model D in ash plywood, finished in natural wood or open pore varnish. Cast aluminium frame with swivel mechanism, polished finish or powder painted in white or black. Optional upholstered seat.

#### Ref.

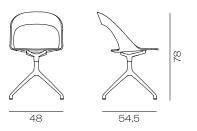
#### 874-01 Model D Goose chair

wooden shell with swivel base with 4 legs.

#### 874-02 Model D Goose chair

wooden shell with upholstered seat and swivel base with 4 legs.

#### Dimension



Weight 7,5 kg/u

Volumetric Packaging 1u. 55 x 56 x 80 cm

## Goose chair Model A with armrests and with swivel base with 5 legs, gas lift and rollers



Single-shell Model A chair with armrests in ash plywood, finished in natural wood or open pore varnish. Cast aluminium frame with swivel base, gas lift and rollers, with a gloss polish finish or powder painted in white or black. Optional upholstered seat.

#### Ref.

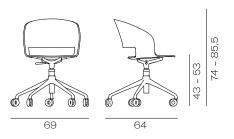
#### 876-01 Model A Goose chair

Wooden shell with armrests, swivel base with 5 legs, gas lift and rollers.

#### 876-02 Model A Goose chair

Wooden shell with armrests, upholstered seat, swivel base with 5 legs, gas lift and rollers.

#### Dimension



Weight 7,5 kg/u Volumetric Packaging 1u. 55 x 56 x 80 cm



## Goose chair Model B with armrests and with swivel base with 5 legs, gas lift and rollers.



Single-shell Model B chair with armrests in ash plywood, finished in natural wood or open pore varnish. Cast aluminium frame with swivel base, gas lift and rollers, with a gloss polish finish or powder painted in white or black. Optional upholstered seat.

#### Ref.

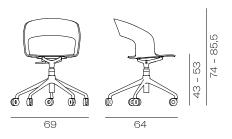
#### 876-01 Model B Goose chair

Wooden shell with armrests, swivel base with 5 legs, gas lift and rollers.

#### 876-02 Model B Goose chair

Wooden shell with armrests, upholstered seat, swivel base with 5 legs, gas lift and rollers.


#### Dimension



Weight 7,5 kg/u

Volumetric Packaging 1u. 55 x 56 x 80 cm

## Goose chair Model C with swivel base with 5 legs, gas lift and rollers.



Single-shell Model C chair in ash plywood, finished in natural wood or open pore varnish. Cast aluminium frame with swivel base, gas lift and rollers, with a gloss polish finish or powder painted in white or black. Optional upholstered seat.

#### Ref.

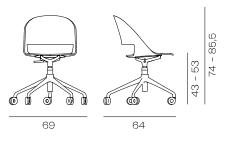
#### 876-01 Model C Goose chair

Wooden shell with swivel base with 5 legs, gas lift and rollers.

#### 876-02 Model A Goose chair

Wooden shell with upholstered seat, swivel base with 5 legs, gas lift and rollers.

#### Dimension



Weight 7,5 kg/u Volumetric Packag

Volumetric Packaging 1u. 55 x 56 x 80 cm

## Goose chair Model D with swivel base with 5 legs, gas lift and rollers.



Single-shell Model D chair in ash plywood, finished in natural wood or open pore varnish. Cast aluminium frame with swivel base, gas lift and rollers, with a gloss polish finish or powder painted in white or black. Optional upholstered seat.

#### Ref.

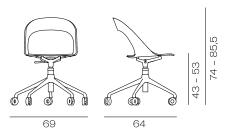
#### 876-01 Model D Goose chair

Wooden shell with swivel base with 5 legs, gas lift and rollers.

#### 876-02 Model D Goose chair

Wooden shell with upholstered seat, swivel base with 5 legs, gas lift and rollers.


#### Dimension



Weight 7,5 kg/u Volumetric Packag

Volumetric Packaging 1u. 55 x 56 x 80 cm

### Goose stool high



High single-shell stool in ash plywood, finished in natural wood or open pore varnish. Turned wooden legs either in natural or open pore varnished ash. Satinated stainless steel. Optional upholstered seat.

#### Ref.

877-01 Goose stool high Wooden shell.

#### 877-02 Goose stool high

Wooden shell with upholstered seat.

#### Dimension



Weight 6 kg/u Volumetric Packaging 1u. 54 x 50 x 101 cm

Floor protectors Felt glides for delicate floors

Glides for hard floor surfaces.

#### Certificates





### Goose stool medium



Single-shell stool in ash plywood, finished in natural wood or open pore varnish. Turned wooden legs either in natural or open pore varnished ash. Satinated stainless steel. Optional upholstered seat.

#### Ref.

**878-01 Goose stool medium** Wooden shell.

#### 878-02 Goose stool medium

Wooden shell with upholstered seat.

#### Dimension



Weight 6 kg/u

Volumetric Packaging 1u. 54 x 50 x 101 cm

